# **Migration guide**

In this guide we will tell you how to migrate from OpenDNS to SafeDNS with settings saving. The guide includes an example of router setup, policy settings migration and categories migration.

# Router

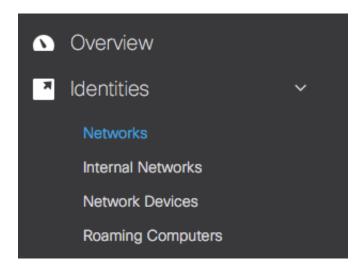
1111111 CISCO. Firmware Version: 1.0.03 Linksys E900 E900 Applications & Gaming Setup Wireless Security Administration Status Setup Basic Setup Language Select your language ٢ English Help... Internet Setup Internet Connection Type Static IP Internet IP Address: 195 . 46 39 . 5 254 Subnet Mask: 255 . 255 255 Default Gateway: . 46 4 195 39 DNS 1: 195 . 46 39 39 DNS 2 (Optional): 195 . 46 39 40 DNS 3 (Optional): 0 . 0 . 0 0 Optional Settings (required by some Internet Service Providers) Host Name:

Change the DNS servers in your router to 195.46.39.39 and 195.46.39.40


#### Networks

You should associate your external IP address in the SafeDNS dashboard, Nets section. These settings are similar to what you did in the OpenDNS dashboard in the Identities section.

OpenDNS



### SafeDNS



# **Policy settings**

If you had more than one policy in your Policy List of OpenDNS, create additional filtering profile in SafeDNS dashboard, Settings tab, Profiles section.

Installation	Filter profiles		
Bets	Using profiles, one can	define different filterin	g rules for different comp
Profiles <	When you copy profile addresses.	all the settings are tran	sferred to the new profile
Schedule	You can add 99 profile	5	
Active directory	Profile name	Default Block Pag	e 🛊 Add
Blockpage	Profile	Nets	Blockpage
Mobile	Default		Default Block Page
T Web Filtering			-
🎤 Extra settings			

All the settings, such as external IP associating, Web Filtering, White and Black lists, Blockpage, are available for each filtering profile.

## Transfer your OpenDNS policy settings from Policy List, Security Settings section.

Malware Websites and other servers that host malicious software, drive-by downloads/exploits, mobi



D

#### **Newly Seen Domains**

Domains that have become active very recently. These are often used in new attacks.



#### Command and Control Callbacks

Prevent compromised devices from communicating with attackers' infrastructure



Phishing Attacks Fraudulent websites that aim to trick users into handing over personal or financial informatio



**Dynamic DNS** Block sites that are hosting dynamic DNS content



**Potentially Harmful Domains** Domains that exhibit suspicious behavior and may be part of an attack.



#### DNS Tunneling VPN

VPN services that allow users to disguise their traffic by tunneling it through the DNS protoco regarding access and data transfer.

Malware, Phishing Attacks, Potentially Harmful Domains options from OpenDNS are identical to SafeDNS Botnets, Phishing and Virus Propagation categories. Tick these categories in the dashboard, Web Filtering tab.



- Academic Fraud
- Drugs
- Parked Domains
- Proxies & Anonymizers
- Virus Propagation

- Botnets
- Hate & Discrimination
- Phishing
- Tasteless

Newly Seen Domain option from OpenDNS is identical to SafeDNS Block Unknown Sites option. Tick this option in the Additional settings section.

#### Additional settings

Use the White List only

With this feature enabled, you will only have access to the sites in your White list.

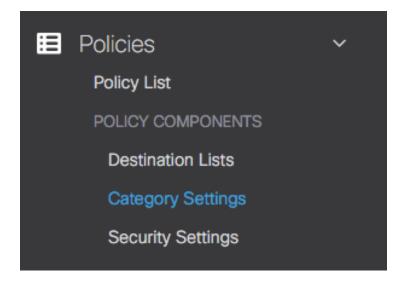
Block unknown sites

The feature allows you to automatically block all sites that are not listed in our domain database.

#### **Filtering categories**

Transfer settings from Policy section, Category Settings from OpenDNS to SafeDNS Web Filtering tab

OpenDNS



# SafeDNS

Profile       Default         Filter       Tick the categories of websites you want to block or choose recommended settings in the left column. Click "save" to apply the settings.         Save       Save         Save       Illegal Activity         Academic Fraud       Botnets         Drugs       Hate & Discrimination         Parked Domains       Phishing         Proxies & Anonymizers       Tasteless         Virus Propagation       Virus Propagation		SETTINGS	WEB FILTERING	DOMAINS	STATS	ACCOUNT	SUPPORT
Filter         Tick the categories of websites you want to block or choose recommended settings in the left column. Click "Save" to apply the settings.         Save         Illegal Activity         Academic Fraud       Botnets         Drugs       Hate & Discrimination         Parked Domains       Phishing         Proxies & Anonymizers       Tasteless							
Tick the categories of websites you want to block or choose recommended settings in the left column. Click "Save" to apply the settings.   Save   Illegal Activity   Academic Fraud   Academic Fraud   Prugs   Hate & Discrimination   Parked Domains   Proxies & Anonymizers					Profile	Default	÷
Save" to apply the settings.          Save         Illegal Activity         Academic Fraud       Botnets         Drugs       Hate & Discrimination         Parked Domains       Phishing         Proxies & Anonymizers       Tasteless	Filte	r					
Save 2 Illegal Activity 2 Academic Fraud 2 Botnets 2 Drugs 2 Drugs 2 Parked Domains 2 Proxies & Anonymizers 2 Tasteless 3 Tasteless 4 Tasteles 4 Ta	ick th	e categories of websites	you want to block o	r choose recom	mended sett	ings in the left o	olumn. Click
<ul> <li>Illegal Activity</li> <li>Academic Fraud</li> <li>Botnets</li> <li>Drugs</li> <li>Hate &amp; Discrimination</li> <li>Parked Domains</li> <li>Phishing</li> <li>Proxies &amp; Anonymizers</li> <li>Tasteless</li> </ul>		-				-	
<ul> <li>Illegal Activity</li> <li>Academic Fraud</li> <li>Botnets</li> <li>Drugs</li> <li>Hate &amp; Discrimination</li> <li>Parked Domains</li> <li>Phishing</li> <li>Proxies &amp; Anonymizers</li> <li>Tasteless</li> </ul>							
<ul> <li>Illegal Activity</li> <li>Academic Fraud</li> <li>Botnets</li> <li>Drugs</li> <li>Hate &amp; Discrimination</li> <li>Parked Domains</li> <li>Phishing</li> <li>Proxies &amp; Anonymizers</li> <li>Tasteless</li> </ul>							
<ul> <li>Academic Fraud</li> <li>Drugs</li> <li>Parked Domains</li> <li>Proxies &amp; Anonymizers</li> <li>Tasteless</li> </ul>	-						
<ul> <li>Academic Fraud</li> <li>Drugs</li> <li>Parked Domains</li> <li>Proxies &amp; Anonymizers</li> <li>Tasteless</li> </ul>	Sav	e					
<ul> <li>Academic Fraud</li> <li>Drugs</li> <li>Parked Domains</li> <li>Proxies &amp; Anonymizers</li> <li>Tasteless</li> </ul>	Sav	e					
Image: Construction       Image: Construction         Image: Constreaction       Image: Constreaction<		-					
<ul> <li>✓ Parked Domains</li> <li>✓ Phishing</li> <li>✓ Proxies &amp; Anonymizers</li> <li>✓ Tasteless</li> </ul>		-					
<ul> <li>Proxies &amp; Anonymizers</li> <li>Tasteless</li> </ul>		egal Activity		☑ B	otnets		
		egal Activity Academic Fraud				ination	
Virus Propagation		egal Activity Academic Fraud Drugs		✓ Harden Har	ate & Discrim	ination	
		egal Activity Academic Fraud Drugs Parked Domains	5	<ul><li>✓ Ha</li><li>✓ Pł</li></ul>	ate & Discrim hishing	ination	

Here is a transfer list of content filtering categories of OpenDNS vs SafeDNS.

OpenDNS category	SafeDNS primary category	SafeDNS additional category
Academic Fraud	Academic Fraud	
Adult Themes	Adult Sites	
Adware	Banner Ads	
Alcohol	Alcohol & Tobacco	
Anime/Manga/Webcomic	Adult Sites	
Auctions	Trackers & Analytics	
Automotive	Automobile	
Blogs	Blogs	
Business Services	Business	Corporate Sites

Chat	Chats & Messengers	
Classifieds	Classifieds	
Dating	Dating	
Drugs	Drugs	
Ecommerce/Shopping	E-commerce	Shopping
Educational Institutions	Education	
File Storage	File Storage	
Financial Institutions	Finances	
Forums/Message boards	Forums	
Gambling	Gambling	
Games	Games	
German Youth Protection	Hate & Discrimination	
Government	Government	
Hate/Discrimination	Hate & Discrimination	
Health and Fitness	Health & Fitness	
Humor	Humor	
Instant Messaging	Chats and messengers	
Jobs/Employment	Jobs & Career	
Lingerie/Bikini	Adult Sites	
Movies	Movies & Video	
Music	Music & Radio	
News/Media	News & Media	
Non-Profits	Non-profit	
Nudity	Adult Sites	
P2P/File sharing	Torrents & P2P	
Parked Domains	Parked Domains	
Photo Sharing	Photo Sharing	
Podcasts	Music & Radio	
Politics	Politics	

Pornography	Pornography & Sexuality	
Portals	Portals	
Proxy/Anonymizer	Proxies & Anonymizers	
Radio	music&radio	
Religious	Religious	
Research/Reference	Science & Technology	
Search Engines	Search Engines	
Sexuality	Pornography and sexuality	
Social Networking	Social Networks	
Software/Technology	Computers & Internet	Science & Technology
Sports	Sports	
Tasteless	Tasteless	
Television	Movies & Video	
Торассо	Alcohol and Tobacco	
Travel	Travel	
Video Sharing	Movies & Video	File Storage
Visual Search Engines	Search Engines	
Weapons	Weapons	
Web Spam	Botnets	Phishing
Webmail	Webmail	

### **Additional settings**

#### Set up other Additional settings in the Web filtering tab.

#### Additional settings

Use the White List only

With this feature enabled, you will only have access to the sites in your White list.

Block unknown sites

The feature allows you to automatically block all sites that are not listed in our domain database.

Force Safe Search

With this option turned on all requests to Google Search and Bing Search will be forced to use Safe Search filter.

This will filter sexually explicit video and images from Search result pages.

Force Restricted Mode for Youtube

With this option enabled, Youtube will be forced to use Restricted Mode. Restricted Mode hides videos that may contain inappropriate content flagged by users and other signals. No filter is 100% accurate, but it should help you avoid most inappropriate content. With option enabled, Youtube will be accessible even if category Movies & Video is blocked.

### Black and white lists

Transfer your Destination Lists of OpenDNS to SafeDNS. Allow list is identical to White list, Block list is identical to Black list.

### OpenDNS

Policies / Policy Components Destination Lists	0							
	ustomize your policy to block or allow any domains then apply those lists sck subdomain.domain.com. You can also allow IP addresses and CIDR ri						by an implied	l wildcard, so adding
	Q Search							
	Global Allow List	Type Allowed	Domains 0	IPs 0	URLs 0	Last Modified Aug 31, 2017	~	
	Global Block List	Type Blocked	Domains 0	IPs 0	URLs 0	Last Modified Aug 31, 2017	~	

# SafeDNS

White list	
Never Block	
Enter a hostname	Add
Site	
facebook.com	
Black list	
Always Block	
Enter a hostname	Add
Site	
sex.com	

### **Special software**

For Windows based PCs, uninstall Roaming Client or Umbrella for Windows software. Open the SafeDNS dashboard in your browser. On the main Settings page click <u>Download SafeDNS agent</u> link and install the SafeDNS agent. You can find the <u>instructions</u> how to set up and configure the SafeDNS agent on our website.

For Mac and iOS devices set up our OpenVPN solution. The instruction is available on our website.

If you need help with migration, feel free to contact our support team for any technical queries <a href="mailto:support@safedns.com">support@safedns.com</a>